## Minden Drinking Water System

Waterworks # 210000194 System Category – Large Municipal Residential

## **Annual Water Report**

## Prepared For: The Township of Minden Hills

Reporting Period of January 1<sup>st</sup> – December 31<sup>st</sup> 2024

Issued: February 24, 2025

Revision: 0

**Operating Authority:** 



This report has been prepared to satisfy the annual reporting requirements in O.Reg 170/03 Section 11 and Schedule 22

## **Table of Contents**

Annual Water Report	. 1
Report Availability	1
Compliance Report Card	1
System Process Description	2
Raw Source	2
Treatment	2
Summary of Non-Compliance	3
Adverse Water Quality Incidents	3
Non-Compliance	3
Flows	3
Raw Water Flows	3
Total Monthly Flows (m3/d)-Well #1	4
Monthly Rated Flows (L/s)-Well #1	4
Total Monthly Flows (m3/d)-Well #2	. 5
Monthly Rated Flows (L/s)-Well #2	. 5
Treated Water Flows	. 6
Monthly Rated Flows	6
Annual Total Flow Comparison	6
Regulatory Sample Results Summary	7
Microbiological Testing	7
Operational Testing	7
Inorganic Parameters	7
Schedule 15 Sampling:	. 8
Organic Parameters	8
Additional Legislated Samples	10
Major Maintenance Summary	10

## **Report Availability**

This system does <u>not</u> serve more than 10,000 residence and the annual reports will be available to residents at the Township of Minden Hills Municipal Office. Notification will be at the Municipal Office and copies provided free of charge if requested. The Township of Minden Hills Administration Office is located at 7 Milne Street in Minden, Ontario.

### **Compliance Report Card**

Drinking Water System Number: 210000194 Drinking Water System Name: Minden DWS Drinking Water System Owner: Township of Minden Hills Drinking Water System Category: Large Municipal Residential Period Being Reported: January 1, 2024 - December 31, 2024

Health & Safety	# of Events	Date	Details
Number of Incidents	0	N/A	N/A

Drinking Water	# of Events	Date	Details
MECP Inspections	1	May 8, 2024	Announced Detailed Drinking Water Inspection - Final Inspection Rating of 100%
AWQI's	0	N/A	N/A
Number of Non- Compliances	0	N/A	N/A
Number of Boil Water Advisories	0	N/A	N/A

### **System Process Description**

#### Raw Source

The Minden Water Treatment Plant is supplied with raw groundwater from two non-GUDI wells: Well # 1 and Well # 2.

#### <u>Treatment</u>

The treatment system consists of the following:

- Two drilled groundwater production wells deemed non-GUDI
- Raw water flow meters
- Chemical feed system consisting of two metering pumps for iron and manganese sequestering with sodium silicate and two metering pumps for primary and secondary

disinfection with sodium hypochlorite solution

- Chlorine contact chamber
- Continuous online free chlorine residual monitoring of treated water prior to entering the distribution system
- 1500 cubic meter elevated water storage tower
- Standby power generator at pumphouse

#### Treatment Chemicals used during the reporting year:

Chemical Name	Use	Supplier
Sodium Hypochlorite	Disinfection	Jutzi
Sodium Silicate	Iron and Manganese Sequestering	Swish

### **Summary of Non-Compliance**

#### Adverse Water Quality Incidents

Date	AWQI #	Location	Problem	Details	Legislation	Corrective Action Taken			
There	There was no adverse water quality incidents during the reporting period.								

#### Non-Compliance

Legislation	Requirement(s) system failed to meet	Duration of the failure (i.e. date(s))	Corrective Action	Status			
There were no non-compliances during this reporting period.							

#### Flows

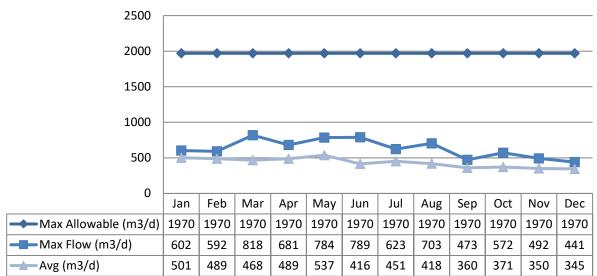
The Minden Drinking Water System is operating on average under half the rated capacity.

#### Raw Water Flows

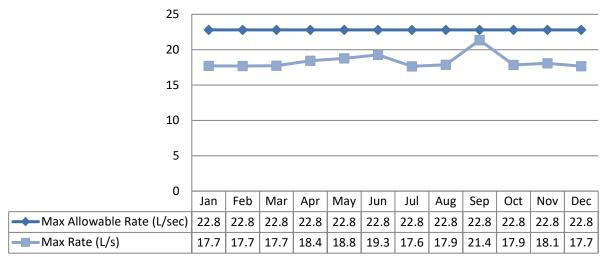
The Raw Water takings are regulated by the Permit to Take Water (PTTW). 2024 Raw Flow Data will be submitted to the Ministry electronically under permit No. P-300-1204962529.

#### Total Monthly Flows (m3/d)

#### Max Allowable PTTW- Well #1

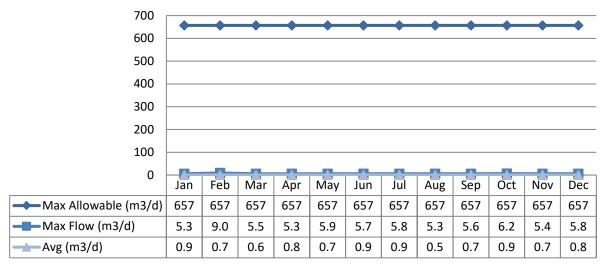


#### Monthly Rated Flows (L/s) Max allowable rate – PTTW- Well #1

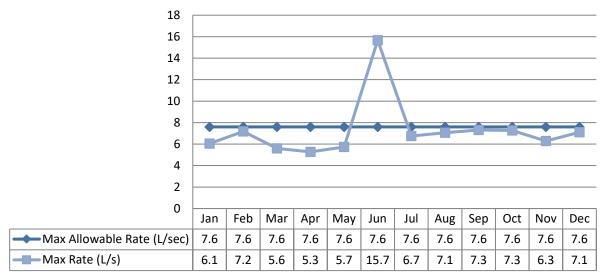


#### Total Monthly Flows (m3/d)

#### Max Allowable PTTW- Well #2



#### Monthly Rated Flows (L/s) Max allowable rate – PTTW- Well #2

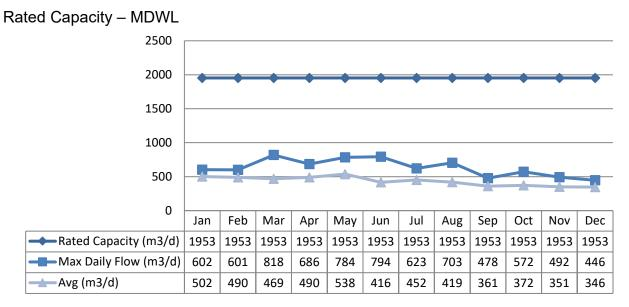


**Note:** The above table shows exceedances in instantaneous peak flow rate (L/s) in June. The actual PTTW limit is 456L/min. June spike occurred as a result of flow meter calibrations.

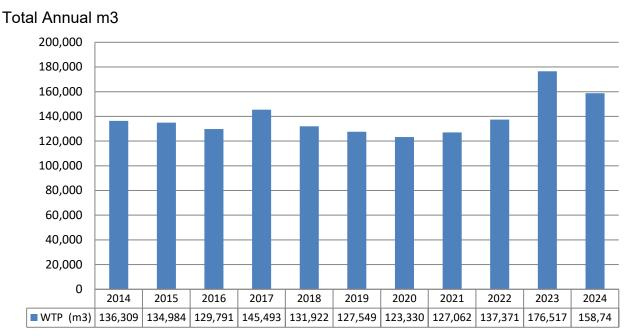
#### **Treated Water Flows**

The Treated Water flows are regulated under the Municipal Drinking Water Licence (MDWL). The Minden DWS does not have a treated flow meter so the total raw water flows are used.

#### Monthly Rated Flows



#### Annual Total Flow Comparison



## **Regulatory Sample Results Summary**

	No. of Samples	5		Range of Total Coliform Results			Range Res	
	Collected	Min	Max	Min	Max	Collected	Min	Max
Raw Well 1	53	0	0	0	0			
Raw Well 2	54	0	0	0	0			
Treated	53	0	0	0	0	53	0	4
Distribution	160	0	0	0	0	159	0	20

#### **Microbiological Testing**

#### **Operational Testing**

	No. of Samples Collected	Range of	Results
		Minimum	Maximum
Chlorine	8760	0.00	5.00
Fluoride (If the DWS provides	N/A	N/A	N/A
fluoridation)			

Note: Record the unit of measure if it is not milligrams per litre.

**Note:** For continuous monitors 8760 is used as the number of samples. Spikes recorded by on-line instrumentation were a result of air bubbles and various maintenance/calibration activities. All spikes are reviewed for compliance with O.Reg 170/03

#### **Inorganic Parameters**

These parameters are tested as a requirement under 170/03. Sodium and Fluoride are required to be tested every 5 years. Nitrate and Nitrite are tested quarterly and the metals are tested every 3 years as required under 170/03. In the event any of the parameters exceed half of the maximum allowable concentration the parameter is required to be sampled quarterly.

Treated Water	Sample Date (yyyy/mm/dd)	Sample Result	MAC		o. of edances
				MAC	1/2 MAC
Antimony: Sb (ug/L) - TW	2023/01/05	<mdl 0.6<="" td=""><td>6.0</td><td>No</td><td>No</td></mdl>	6.0	No	No
Arsenic: As (ug/L) - TW	2023/01/05	<mdl 0.2<="" td=""><td>10.0</td><td>No</td><td>No</td></mdl>	10.0	No	No
Barium: Ba (ug/L) - TW	2023/01/05	151.0	1000.0	No	No
Boron: B (ug/L) - TW	2023/01/05	35.0	5000.0	No	No
Cadmium: Cd (ug/L) - TW	2023/01/05	0.003	5.0	No	No
Chromium: Cr (ug/L) - TW	2023/01/05	0.22	50.0	No	No
Mercury: Hg (ug/L) - TW	2023/01/05	<mdl 0.01<="" td=""><td>1.0</td><td>No</td><td>No</td></mdl>	1.0	No	No
Selenium: Se (ug/L) - TW	2023/01/05	0.07	50.0	No	No

Treated Water	Sample Date (yyyy/mm/dd)	Sample Result	MAC		o. of dances
				MAC	1/2 MAC
Uranium: U (ug/L) - TW	2023/01/05	1.07	20.0	No	No
Additional Inorganics					
Fluoride (mg/L) - TW	2023/01/05	0.2	1.5	No	No
Nitrite (mg/L) - TW	2023/01/03	<mdl 0.003<="" td=""><td>1.0</td><td>No</td><td>No</td></mdl>	1.0	No	No
Nitrite (mg/L) - TW	2023/04/09	<mdl 0.003<="" td=""><td>1.0</td><td>No</td><td>No</td></mdl>	1.0	No	No
Nitrite (mg/L) - TW	2023/07/02	<mdl 0.003<="" td=""><td>1.0</td><td>No</td><td>No</td></mdl>	1.0	No	No
Nitrite (mg/L) - TW	2023/10/01	<mdl 0.003<="" td=""><td>1.0</td><td>No</td><td>No</td></mdl>	1.0	No	No
Nitrate (mg/L) - TW	2023/01/03	<mdl 0.006<="" td=""><td>10.0</td><td>No</td><td>No</td></mdl>	10.0	No	No
Nitrate (mg/L) - TW	2023/04/09	<mdl 0.006<="" td=""><td>10.0</td><td>No</td><td>No</td></mdl>	10.0	No	No
Nitrate (mg/L) - TW	2023/07/02	<mdl 0.006<="" td=""><td>10.0</td><td>No</td><td>No</td></mdl>	10.0	No	No
Nitrate (mg/L) - TW	2023/10/01	<mdl 0.006<="" td=""><td>10.0</td><td>No</td><td>No</td></mdl>	10.0	No	No
Sodium: Na (mg/L) - TW	2023/01/05	16.4	20*	No	Yes

MAC = Maximum Allowable Concentration as per O.Reg 169/03

MDL = Method Detection Limit

\*There is no "MAC" for Sodium. The aesthetic objective for sodium in drinking water is 200 mg/L. The local Medical Officer of Health should be notified when the sodium concentration exceeds 20 mg/L so that this information may be communicated to local physicians for their use with patients on sodium restricted diets.

#### Schedule 15 Sampling:

The Schedule 15 Sampling is required under O.Reg 170/03. This system is under reduced sampling. No plumbing samples were collected.

Distribution	Number of	Number	Range of	Range of Results		Number of	
System	Sampling Points	of Samples	Minimum	Maximum	MAC (ug/L)	Exceedances	
Alkalinity (mg/L)	2	4	147	160	N/A	N/A	
pН	2	4	7.95	8.08	N/A	N/A	
Lead (ug/l)	2	4	0.01	0.16	10	0	

#### **Organic Parameters**

These parameters are tested every 3 years as a requirement under O.Reg 170/03. In the event any of the parameters exceed half of the maximum allowable concentration the parameter is required to be sampled quarterly.

Treated Water	Sample Date	Sample	MAC	Number of Exceedances	
	(yyyy/mm/dd)	Result		MAC	1/2 MAC
Alachlor (ug/L) - TW	2023/01/05	<mdl 0.02<="" td=""><td>5.00</td><td>No</td><td>No</td></mdl>	5.00	No	No

Treated Water	Sample Date (yyyy/mm/dd)	Sample Result	МАС	Number of Exceedances	
				MAC	1/2 MAC
Atrazine + N-dealkylated metabolites (ug/L) - TW	2023/01/05	<mdl 0.01<="" td=""><td>5.00</td><td>No</td><td>No</td></mdl>	5.00	No	No
Azinphos-methyl (ug/L) - TW	2023/01/05	<mdl 0.05<="" td=""><td>20.00</td><td>No</td><td>No</td></mdl>	20.00	No	No
Benzene (ug/L) - TW	2023/01/05	<mdl 0.32<="" td=""><td>1.00</td><td>No</td><td>No</td></mdl>	1.00	No	No
Benzo(a)pyrene (ug/L) - TW	2023/01/05	<mdl 0.004<="" td=""><td>0.01</td><td>No</td><td>No</td></mdl>	0.01	No	No
Bromoxynil (ug/L) - TW	2023/01/05	<mdl 0.33<="" td=""><td>5.00</td><td>No</td><td>No</td></mdl>	5.00	No	No
Carbaryl (ug/L) - TW	2023/01/05	<mdl 0.05<="" td=""><td>90.00</td><td>No</td><td>No</td></mdl>	90.00	No	No
Carbofuran (ug/L) - TW	2023/01/05	<mdl 0.01<="" td=""><td>90.00</td><td>No</td><td>No</td></mdl>	90.00	No	No
Carbon Tetrachloride (ug/L) - TW	2023/01/05	<mdl 0.17<="" td=""><td>2.00</td><td>No</td><td>No</td></mdl>	2.00	No	No
Chlorpyrifos (ug/L) - TW	2023/01/05	<mdl 0.02<="" td=""><td>90.00</td><td>No</td><td>No</td></mdl>	90.00	No	No
Diazinon (ug/L) - TW	2023/01/05	<mdl 0.02<="" td=""><td>20.00</td><td>No</td><td>No</td></mdl>	20.00	No	No
Dicamba (ug/L) - TW	2023/01/05	<mdl 0.2<="" td=""><td>120.00</td><td>No</td><td>No</td></mdl>	120.00	No	No
1,2-Dichlorobenzene (ug/L) - TW	2023/01/05	<mdl 0.41<="" td=""><td>200.00</td><td>No</td><td>No</td></mdl>	200.00	No	No
1,4-Dichlorobenzene (ug/L) - TW	2023/01/05	<mdl 0.36<="" td=""><td>5.00</td><td>No</td><td>No</td></mdl>	5.00	No	No
1,2-Dichloroethane (ug/L) - TW	2023/01/05	<mdl 0.35<="" td=""><td>5.00</td><td>No</td><td>No</td></mdl>	5.00	No	No
1,1-Dichloroethylene (ug/L) - TW	2023/01/05	<mdl 0.33<="" td=""><td>14.00</td><td>No</td><td>No</td></mdl>	14.00	No	No
Dichloromethane (Methylene Chloride) (ug/L) - TW	2023/01/05	<mdl 0.35<="" td=""><td>50.00</td><td>No</td><td>No</td></mdl>	50.00	No	No
2,4-Dichlorophenol (ug/L) - TW	2023/01/05	<mdl 0.15<="" td=""><td>900.00</td><td>No</td><td>No</td></mdl>	900.00	No	No
2,4-Dichlorophenoxy acetic acid (2,4- D) (ug/L) - TW	2023/01/05	<mdl 0.19<="" td=""><td>100.00</td><td>No</td><td>No</td></mdl>	100.00	No	No
Diclofop-methyl (ug/L) - TW	2023/01/05	<mdl 0.4<="" td=""><td>9.00</td><td>No</td><td>No</td></mdl>	9.00	No	No
Dimethoate (ug/L) - TW	2023/01/05	<mdl 0.06<="" td=""><td>20.00</td><td>No</td><td>No</td></mdl>	20.00	No	No
Diquat (ug/L) - TW	2023/01/05	<mdl 1.0<="" td=""><td>70.00</td><td>No</td><td>No</td></mdl>	70.00	No	No
Diuron (ug/L) - TW	2023/01/05	<mdl 0.03<="" td=""><td>150.00</td><td>No</td><td>No</td></mdl>	150.00	No	No
Glyphosate (ug/L) - TW	2023/01/05	<mdl 1.0<="" td=""><td>280.00</td><td>No</td><td>No</td></mdl>	280.00	No	No
Malathion (ug/L) - TW	2023/01/05	<mdl 0.02<="" td=""><td>190.00</td><td>No</td><td>No</td></mdl>	190.00	No	No
Metolachlor (ug/L) - TW	2023/01/05	<mdl 0.01<="" td=""><td>50.00</td><td>No</td><td>No</td></mdl>	50.00	No	No
Metribuzin (ug/L) - TW	2023/01/05	<mdl 0.02<="" td=""><td>80.00</td><td>No</td><td>No</td></mdl>	80.00	No	No
Monochlorobenzene (Chlorobenzene) (ug/L) - TW	2023/01/05	<mdl 0.3<="" td=""><td>80.00</td><td>No</td><td>No</td></mdl>	80.00	No	No
Paraquat (ug/L) - TW	2023/01/05	<mdl 1.0<="" td=""><td>10.00</td><td>No</td><td>No</td></mdl>	10.00	No	No
PCB (ug/L) - TW	2023/01/05	<mdl 0.04<="" td=""><td>3.00</td><td>No</td><td>No</td></mdl>	3.00	No	No
Pentachlorophenol (ug/L) - TW	2023/01/05	<mdl 0.15<="" td=""><td>60.00</td><td>No</td><td>No</td></mdl>	60.00	No	No
Phorate (ug/L) - TW	2023/01/05	<mdl 0.01<="" td=""><td>2.00</td><td>No</td><td>No</td></mdl>	2.00	No	No
Picloram (ug/L) - TW	2023/01/05	<mdl 1.0<="" td=""><td>190.00</td><td>No</td><td>No</td></mdl>	190.00	No	No
Prometryne (ug/L) - TW	2023/01/05	<mdl 0.03<="" td=""><td>1.00</td><td>No</td><td>No</td></mdl>	1.00	No	No
Simazine (ug/L) - TW	2023/01/05	<mdl 0.01<="" td=""><td>10.00</td><td>No</td><td>No</td></mdl>	10.00	No	No
Terbufos (ug/L) - TW	2023/01/05	<mdl 0.01<="" td=""><td>1.00</td><td>No</td><td>No</td></mdl>	1.00	No	No
Tetrachloroethylene (ug/L) - TW	2023/01/05	<mdl 0.35<="" td=""><td>10.00</td><td>No</td><td>No</td></mdl>	10.00	No	No
2,3,4,6-Tetrachlorophenol (ug/L) - TW	2023/01/05	<mdl 0.2<="" td=""><td>100.00</td><td>No</td><td>No</td></mdl>	100.00	No	No

Treated Water	Sample Date (yyyy/mm/dd)	Sample Result	МАС	Number of Exceedances	
				MAC	1/2 MAC
Triallate (ug/L) - TW	2023/01/05	<mdl 0.01<="" td=""><td>230.00</td><td>No</td><td>No</td></mdl>	230.00	No	No
Trichloroethylene (ug/L) - TW	2023/01/05	<mdl 0.44<="" td=""><td>5.00</td><td>No</td><td>No</td></mdl>	5.00	No	No
2,4,6-Trichlorophenol (ug/L) - TW	2023/01/05	<mdl 0.25<="" td=""><td>5.00</td><td>No</td><td>No</td></mdl>	5.00	No	No
2-methyl-4-chlorophenoxyacetic acid (MCPA) (ug/L) - TW	2023/01/05	<mdl 0.12<="" td=""><td>100.00</td><td>No</td><td>No</td></mdl>	100.00	No	No
Trifluralin (ug/L) - TW	2023/01/05	<mdl 0.02<="" td=""><td>45.00</td><td>No</td><td>No</td></mdl>	45.00	No	No
Vinyl Chloride (ug/L) - TW	2023/01/05	<mdl 0.17<="" td=""><td>1.00</td><td>No</td><td>No</td></mdl>	1.00	No	No
Distribution Water					
Trihalomethane: Total (ug/L) Annual Average - DW	2024	15.4	100	No	No
HAA Total (ug/L) Annual Average - DW	2024	5.3	80	No	No

MAC = Maximum Allowable Concentration as per O.Reg 169/03

MDL = Method Detection Limit

#### **Additional Legislated Samples**

There was no additional sampling required.

# Major Maintenance Summary incurred to install, repair or replace required equipment

Work Order No.	Description
3064495	DEFERRED 5838, Minden Water Distribution, Hydrant Replacements HWY 35
3706641	Corporate Facility Workplace H & S Inspection Action Items 2023
3951754	5838, Minden Water Distribution, Fire Hydrant 88 (Hwy35 and Booth) Inoperable
3951756	5838, Minden Water Distribution, Main Valve 83C (Hwy 35 and Water) Need Repair
4094650	5838, Minden Water Distribution, Water Pressure Issue 6 McPherson St
4096003	5838, Minden WT, Distribution Parts, Purchase
4197073	5838, Minden Water Distribution, Purchase and Install Yard Hydrant at S outh End of Highway 35
3948200	5838, Minden Water Distribution, Hydrant Valve Repair 35 Orde St
3951751	5838, Minden Water Distribution, Valve 55 (Beside Post Office) Stuck Closed
3951753	5838, Minden Water Distribution, Valve 77 (In Front of Post Office) Housing Required Cap Stuck
3951755	5838, Minden Water Distribution, Fire Hydrant 13 (Lions Hall) Inoperable

4238253	5838, Minden WT, Replace Well 1 Level Monitor
3999307	5838, Minden WT, Alarm Dialer, Replacement
4052163	5838, Minden Water Distribution, Valve (40&41) Repair Intersection of Newcastle, Bobcaygeon & Milne
4095152	5838, Minden WT, Spare Chlorine Probe, Membrane Cap, Repair